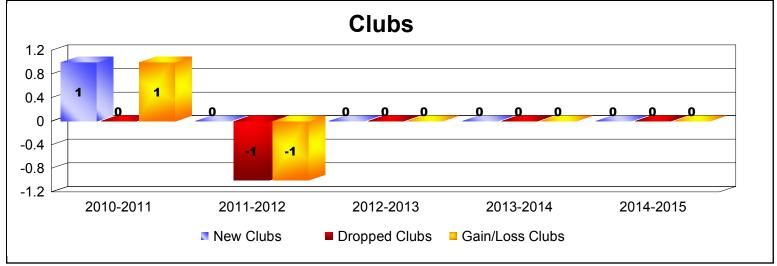
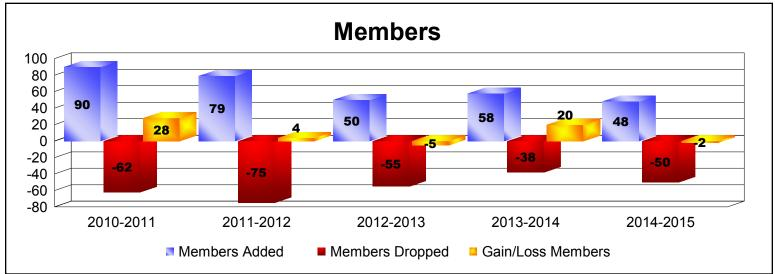
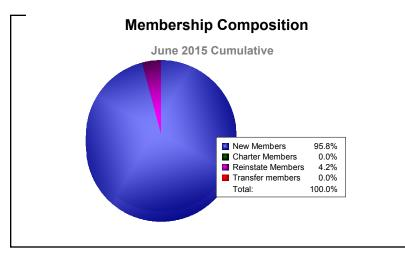
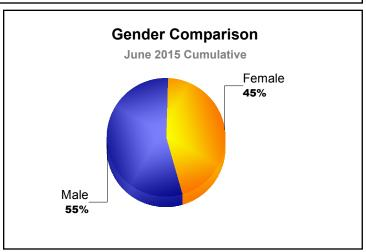
District 60 A GUYANA As of June 2015 Cumulative

Year	New Clubs	Dropped Clubs	Gain/ Loss Clubs	New Members	Charter Members	Reinstate Members	Transfer Members	Total Member Added	Total Members Dropped	Gain/ Loss Members
2010-2011	1	0	1	41	28	20	1	90	-62	28
2011-2012	0	-1	-1	72	0	7	0	79	-75	4
2012-2013	0	0	0	50	0	0	0	50	-55	-5
2013-2014	0	0	0	56	0	2	0	58	-38	20
2014-2015	0	0	0	46	0	2	0	48	-50	-2
Average	0	0	0	53	6	6	0	65	-56	9



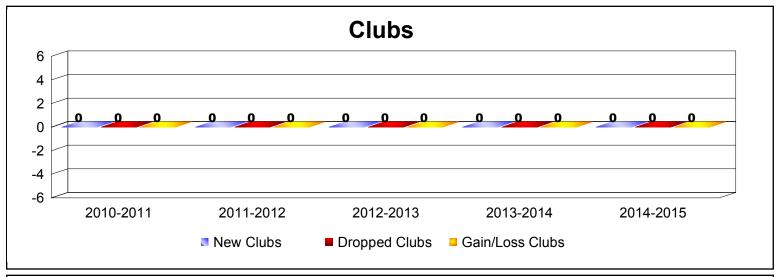


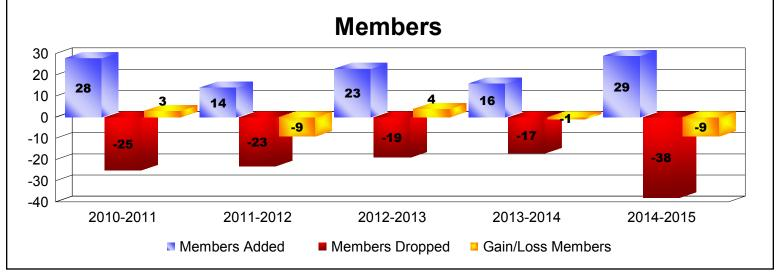


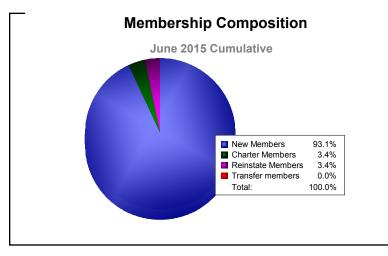


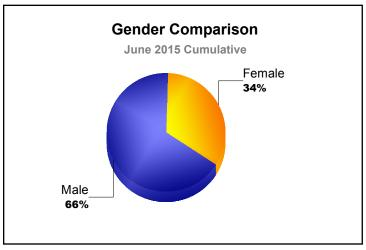
MBR0065 Page 1 of 3 7/23/2015 9:08:26AM

Year	New Clubs	Dropped Clubs	Gain/ Loss Clubs	New Members	Charter Members	Reinstate Members	Transfer Members	Total Member Added	Total Members Dropped	Gain/ Loss Members
2010-2011	0	0	0	23	0	4	1	28	-25	3
2011-2012	0	0	0	13	0	0	1	14	-23	-9
2012-2013	0	0	0	23	0	0	0	23	-19	4
2013-2014	0	0	0	16	0	0	0	16	-17	-1
2014-2015	0	0	0	27	1	1	0	29	-38	-9
Average	0	0	0	20	0	1	0	22	-24	-2

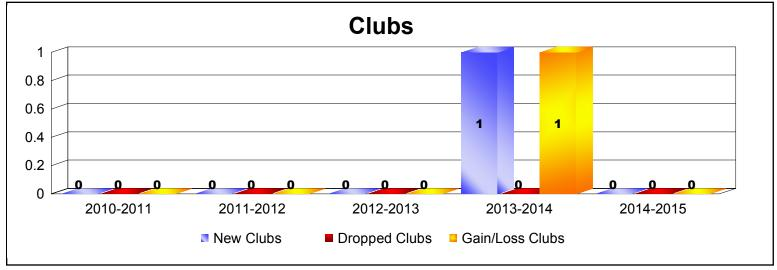


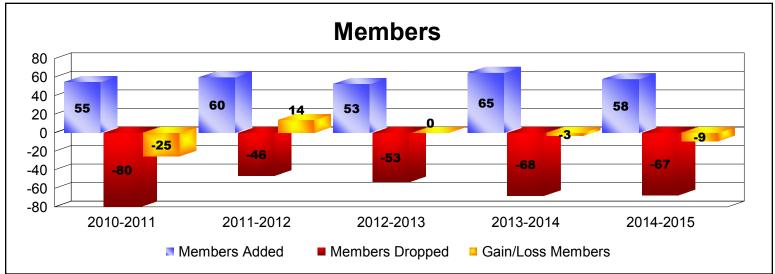


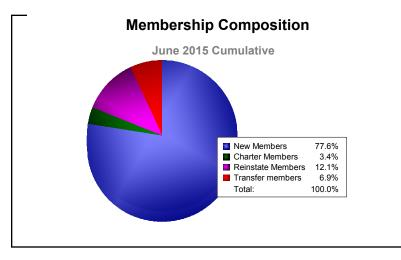


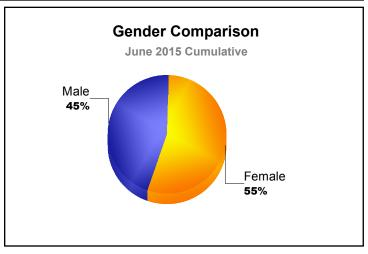


Year	New Clubs	Dropped Clubs	Gain/ Loss Clubs	New Members	Charter Members	Reinstate Members	Transfer Members	Total Member Added	Total Members Dropped	Gain/ Loss Members
2010-2011	0	0	0	50	0	3	2	55	-80	-25
2011-2012	0	0	0	57	0	2	1	60	-46	14
2012-2013	0	0	0	52	0	1	0	53	-53	0
2013-2014	1	0	1	37	26	1	1	65	-68	-3
2014-2015	0	0	0	45	2	7	4	58	-67	-9
Average	0	0	0	48	6	3	2	58	-63	-5









MBR0065 Page 3 of 3 7/23/2015 9:08:26AM